

National Fisheries College, Kavieng New Ireland Province, PNG 6 – 24 August 2007



Course Evaluation & Recommendations









Government of South Australia

Primary Industries and Resources SA

TABLE OF CONTENTS

1.	EXECUTIVE SUMMARY	1
	1.1 Course Objectives	2
	1.2 Course Outcomes	3
	1.3 Course Content	3
	1.4 Selection Criteria	3
	1.5 Assessment Methodology	5
	1.6 Assessment Outcomes	5
	1.7 Participants Course Evaluation Summary	5
	1.8 Facilitators' Comments	7
	1.9 Facilitators' Recommendations	9
2.	APPENDIX 'A' - Course Participants	10
3.	APPENDIX 'B' – Course Syllabus	11

4. APPENDIX 'C' - Participant Evaluation Analysis 14

1. EXECUTIVE SUMMARY

Title:	Pacific Island Fisheries - Evidence Training & Investigation Courses Certificate III Seafood Industry (Fisheries Compliance)	
Delivery Organisations:	 Australian Fisheries Academy PIRSA Fisheries Services 	
Course Sponsors:	 Pacific Islands Forum Fisheries Agency (FFA) Secretariat of the Pacific Community (SPC) Pacific Islands Oceanic Fisheries Management 	
Duration:	120 contact hours facilitated over 15 delivery days	
Course Facilitators:	Peter DIETMAN LLB, Adv. Dip PS (Inv), Cert IV (A&WT) Training & Development Coordinator PIRSA Fisheries Phillip STANLEY Dip SI (Fish Comp) Cert IV (A&WT) Manager Business Services	
	PIRSA Fisheries	
Venue:	National Fisheries College Kavieng, New Ireland Province PAPUA NEW GUINEA	
Number of Participants:	Sixteen (16) (15 males / 1 female)	
Participants:	Refer to Appendix 'A' - Course Participants	
Selection Criteria:	The selection of participants was facilitated independently of the Course Facilitators by FFA	
Participant Agencies:	 Cook Islands Maritime Division Fed. States of Micronesia Maritime Surveillance Fiji Ministry of Fisheries Kiribati Ministry of Fisheries & Marine Resource Nauru Fisheries & Marine Authority Niue Department of Fisheries Palau Division of Marine Law Enforcement PNG National Fisheries Authority Republic of Marshal Islands Maritime Wing Samoa Ministry of Agriculture & Fisheries Solomon Islands Ministry of Fisheries Tokelau Department of Fisheries Vanuatu Department of Fisheries 	

1.1 Course Aims & Objectives:	The Seafood Industry Training Package (SITP) was endorsed in 2000 and since then has been the basis of vocational education and training for the seafood industry in Australia. It incorporates all activities relating to Commercial Fishing, Aquaculture, Seafood Processing & Distribution and Fisheries Compliance.
	The Fisheries Compliance stream of the SITP incorporates qualifications from Certificate II up to Diploma and forms the framework for the training & development of Fisheries Officers in Australia. The Fisheries Compliance stream competencies are reviewed constantly and emerging needs are identified through a nationally represented Training Sub committee.
	The Pacific Islands Fisheries Evidence Training & Investigation Course is based on units of competency from the Australian nationally accredited Certificate III in the Seafood Industry (Fisheries Compliance). This qualification is the recognised minimum requirement for all Fisheries Officers in Australia.
	 The units are specifically designed for fisheries compliance operations and cover the areas of. Fisheries management principles and legislation Monitoring fish catches Undertaking patrol operations including methods and resources Investigation techniques Gathering evidence/note taking Chain of evidence Interviewing and statement taking Brief preparation Court procedures
	Many of the units of competency concentrating on investigation, evidence gathering and court procedures have been adopted from units used by Australia Police Forces to train their officers and have been modified to reflect the context of the roles undertaken by Fisheries Officers.
	The course is competency based and focussed on first providing participants with the knowledge and information and followed on with the opportunity to apply that learned knowledge in a practical paradigm.

1.2 Course Outcomes:	To prepare Pacific Island Fisheries Officers to:		
	assist in the management of Pacific Island marine resources		
	Develop an understanding of the evidentiary requirements of the Criminal Justice System		
	Implement effective investigation planning strategies and techniques to ensure best practice for the detection and investigation of fisheries offences.		
	Provide participants with the opportunity to achieve components of the Certificate III Seafood Industry (Fisheries Compliance)		
	Provide a pathway to develop further qualifications in the Seafood Industry Training Package		
1.3 Course Content:	The course content was tailored to provide the learning and subsequent assessments required to enable participants to achieve qualification in the following competencies of the Certificate III Seafood Industry (Fisheries Compliance) stream:		
	PUALAW003A Give evidence in a judicial or		
	quasi-judicial setting PUAPOL004A Gather, collate and record information		
	PUAPOL005A Use and maintain operational equipment		
	PUAPOL006A Facilitate effective communication in the workplace		
	PUAPOL009A Assist in the judicial process PUAPOL0010A Perform administrative duties		
	PUAPOL0011A Manage own professional performance		
	SFICOMP302B Exercise compliance powers SFICOMP308B Monitor fish catches for legal compliance		
	SFICOMP3014B Undertake patrol operations		
	To provide for the required learning and knowledge assessments the following sessions were facilitated:		

 Communications Skills Broblem Solving
 Problem Solving International Laws, Conventions & Treaties
 International Laws, Conventions & Treaties Regional & Sub Regional Agreements
 Criminal Justice System
 Burden of Proof
 Statutory Interpretation
 Elements of a Crime
 Complicity (Parties to a Crime)
 Laws of Evidence
 Suspect Identification
 Fisheries Officers Powers & Authorities
 Arrest & Detention
 Suspect's Rights
 Original Notes
 Note Taking
 Crime Scene Management
Exhibit Management
Searching Vessels
Investigative Interviewing
Statement Taking
Statement Writing
Planning Interviews
Suspect Interviews
Structured Investigations
Investigation Plans
Tactical Operation Orders
Briefings & Debriefings
Patrol Operations
Monitoring Fish Catches
Giving Evidence
To provide for the participants with the opportunity to demonstrate and be assessed on their ability to practically apply their acquired knowledge and learning the following Practical Exercises (Practex) were facilitated:
Team Building Exercises
 Powers & Authorities Presentations
 Note Taking Practex
 Crime Scene & Exhibit Management Practex
Statement Taking Practex
Suspect Interview Practex
Investigation Planning Practex
Tactical Operation Practex
Briefing & Debriefing Practex
Applied Investigation Practex
Patrol Operations Practex
Monitoring Fish Catch Practex
 Court Practex
Refer to Appendix 'B' - Course Syllabus.

1.5. Assessment Methodology	A holistic competency based assessment methodology was adopted across all phases of the course.
	During the delivery of the theoretical sessions all participants were assessed on their ability to display a level of understanding of the material delivered through plenary group discussions, 'Viva Voca' appraisals and self prepared oral presentations.
	In addition, a series of topic related practical exercises (Practex) were facilitated to assess participant's level of understanding and competency. In each of the Practex, the participants were assessed against the core competencies outlined in each of the units.
1.6 Assessment Outcomes	Of the sixteen (16) participants who commenced the course fifteen (15) were able to demonstrate a level of understanding and an ability to apply that knowledge in a practical application to achieve a rating of 'COMPETENT ' for each of the assessable units of competency.
	One (1) participant left the course after Day 4 and therefore, although achieving some recognition for parts of some units was not able to achieve competency in any of the units; he was rated as COMPETENCY NOT ACHIEVED .
1.7 Participants Course Evaluation Summary:	Participants were requested to complete a Course Evaluation Questionnaire. They were asked to score each topic/session covered and rate it with the following scale:
	 Not relevant Little relevance Interest value Relevant Highly relevant
	They were also asked to provide a assessment on the quality of the presentation of each topic/session by rating the presenter against the following scale:
	 Poor Average Good Very Good Excellent

At the completion of the course they were also provided with an opportunity to provide more detailed feedback and make general comments about the value of the workshop. A summary of statistical information is provided:		
Sessions Evaluations:		
Highly Relevant72.2%Relevant27.5%Interest Value0.3%Little Interest0.0%Not Relevant0.0%		
Presenter Evaluations:		
Excellent73.9%Very Good24.5%Good1.6%Average0.0%Poor0.0%		
Overall Course Evaluations		
Excellent76.6%Very Good11.8%Good11.6%Average0.0%Poor0.0%		
A general review of the evaluations indicates that with the respect to the course format and content the participants rated the course highly. Some comment was made about the number of practical exercises being increased, which as discussed supra, would be addressed with the availability of a vessel and other suitable marine platforms. Some participants also expressed concerns about their accommodation given the length of the course.		
For a more detailed analysis of the participants ratings for each session and presenter in addition to their respective individual comments on the content and delivery of the course, refer to:		
Appendix 'C' - Analysis of Participants' Evaluations		

1.8 Facilitators' Comments:	The foresight and commitment to bring to fruition a course that offers an accredited tertiary qualification to a diverse group of Fisheries Officers from fourteen (14) pacific nations and separate jurisdictions can not be understated. It is a credit to the Course Convenors & Sponsors to have achieved the desired outcome.
	The preparation and delivery of a course to such a diverse group of participants was not without its difficulties. The Course Facilitators in modifying the delivery and assessment methodologies to accommodate the vast variances in the participant's individual national laws and internal policies expended a substantive amount of time and resources.
	To facilitate the best possible learning outcomes a greater emphasis was placed on ensuring the participants were provided with the opportunity to display their learned knowledge through practical application in the form of simulated exercises (Practex).
	The support and assistance provided by the National Fisheries College was a contributing factor to the overall success of the course. The management and support staff of the college were very accommodating and went to great lengths to assist the Course Facilitators in the effective delivery of the course. The training facilities provided within the college were more than adequate to enable the efficient delivery of the theoretical and some components of the practical exercises.
	In keeping with the emphasis on a competency and practically based course it was desirable to have access to a range of marine capabilities for use during the varied number of Practex. Unfortunately, due to unforeseen circumstances beyond the control of the college the use of the National Fisheries Authority vessel was not able to be realised. This situation placed compounding restrictions on the Course Facilitators ability to facilitate the proposed number of realistic practical exercises with a marine component. Through the assistance of college staff Course Facilitators were able to make some limited alternative arrangements.

Т

There were varying ranges of experience and roles across the course participants including operational, compliance, licensing and legal officers. This variance was particularly noticeable in relation to participants who did not have experience in the operational or compliance related duties.
Those officers who did not have those experiences to fall back on found learning more difficult and on occasion required remedial action to ensure they were able to comprehend the material. Similarly, those same officers found the practical application of the learned information more challenging.
Notwithstanding these variances all participants worked together to achieve a cooperative approach to information sharing and learning. By sharing their knowledge and experiences, they were able to add value to each other's learning.
Participants received the format and information provided throughout the course positively and reflected that both formally through the Participant Evaluations and informally through anecdotal discussions.
Participants appeared to display a genuine interest to the information and strategies offered. They indicated they were prepared to adopt practices and methodologies, which would enable them to better perform their roles and functions.
Most indicated that they would welcome the ability to further their learning by completing the remaining units of the Certificate III and some indicated a desire to undertake studies to achieve higher qualifications.

2.0 Recommendations:	 Course Convenors & Sponsors give consideration to supporting the annual facilitation of the Pacific Island Fisheries Evidence Training & Investigation Course
	 Participants of any future proposed course be selected from on the basis of similar roles or levels of experience
	 Consideration of any future course venues be based on the capacity to facilitate a marine platform to facilitate practical exercises with a marine component.
	 Prior to any future course being facilitated a Training Needs Analysis and review of past course evaluations be conducted to ensure the relevancy and appropriateness of the course content, venue and delivery.
	 Course Convenors & Sponsors give consideration to supporting participants of the 2007 PETIC to achieve full accreditation of the Certificate III Seafood Industry (Fisheries Compliance) through the approved Recognition Process.
	 Course Convenors & Sponsors give consideration to supporting Pacific Island Fisheries Officers the opportunity to gain access to furthering their qualifications beyond Certificate III, including but not limited to Certificate IV Statutory Compliance and up to Diploma Seafood Industry (Fisheries Compliance).

P.J. DIETMAN TRAINING & DEVELOPMENT COORDINATOR

25 September 2007

APPENDIX 'A'

COURSE PARTICIPANT LIST

PARTICIPANT	ORGANISATION	
BAXTER, Tepaki	Cook Islands Maritime Police	
BOINDA, Steven	Papua New Guinea National Fisheries Authority	
CAPELLE, Ace	Nauru Fisheries & Marine Authority	
FAINUULELEI, Pouvave	Samoa Ministry of Agriculture & Fisheries	
HEINE, Robert	Republic of Marshal Islands Maritime Wing	
HELGEN, Justino	Fed. States of Micronesia Maritime Surveillance Unit	
KORERE, Taremon	Kiribati Ministry of Fisheries & Marine Resource	
MO'ALE, Villiami	Tonga Ministry of Fisheries	
OBED, Wesley	Vanuatu Department of Fisheries	
RAKUM, Rodney	Papua New Guinea National Fisheries Authority	
RAMBICI, Siteri	Fiji Ministry of Fisheries	
REMENGESAU, Victor	Palau Division of Marine Law Enforcement	
TAFATU, James	Niue Department of Fisheries	
TOBASALA, Charles	Solomon Islands Ministry of Fisheries	
TULAFUNO, Feleti	Tokelau Department of Fisheries	
YEHILOMO, Dennis	Papua New Guinea National Fisheries Authority	

Gender Balance: 1 Female / 15 Males

COURSE SYLLABUS

APPENDIX 'B'

WEEK ONE

TINAE	MONDAY	THEODAY		THURCOAY	
TIME	MONDAY	TUESDAY	WEDNESDAY	THURSDAY	FRIDAY
0830	Course Opening &	International Laws &	Suspect Identification	Arrests & Detentions	Crime Scene Management
0920	Overview	Treaties			
0925	Introductions	Regional & Sub Regional Agreements		Suspects Rights	
1010					
	MORNING TEA	MORNING TEA	MORNING TEA	MORNING TEA	MORNING TEA
1025	Aims, Outcomes & Assessment Criteria	Criminal Justice System Burden of Proof	Fisheries Officers Powers & Authorities	Original Notes	Exhibit Management
1110	Assessment Chiena	Buiden of Proof	& Authonties	-	_
1115	Qualifications & Career Pathways	Statutory Interpretation	Presentations	Note Taking	Searching Vessels
1205	ealeer raamaye				
	LUNCH	LUNCH	LUNCH	LUNCH	LUNCH
1305	LUNCH Team Building	LUNCH Elements of a Crime	LUNCH Presentations	LUNCH Original Notes Practex	Crime Scene & Exhibit
1305 1355 1400					Crime Scene & Exhibit
1305 1355	Team Building	Elements of a Crime			Crime Scene & Exhibit
1305 1355 1400	Team Building	Elements of a Crime			Crime Scene & Exhibit
1305 1355 1400	Team Building Communication Skills	Elements of a Crime Complicity AFTERNOON TEA	Presentations	Original Notes Practex	Crime Scene & Exhibit Management Practex
1305 1355 1400 1450	Team Building Communication Skills	Elements of a Crime Complicity	Presentations	Original Notes Practex	Crime Scene & Exhibit Management Practex
1305 1355 1400 1450 1505	Team Building Communication Skills	Elements of a Crime Complicity AFTERNOON TEA	Presentations	Original Notes Practex	Crime Scene & Exhibit Management Practex

			WEEKIWO		
TIME	MONDAY	TUESDAY	WEDNESDAY	THURSDAY	FRIDAY
0830	Investigative Interviewing	Investigative Interviewing	Structured Investigations	Patrol Operations	Monitoring Fish Catches
0920			<u> </u>	·	<u> </u>
0925	Statement Taking	Suspect Interviews	Investigation Plans &		
1010					
	MORNING TEA	MORNING TEA	MORNING TEA	MORNING TEA	MORNING TEA
1025	Statement Writing	Planning Interviews	Tactical Operation Orders		
1110					
1115			Briefings & Debriefings		
1205					
	LUNCH	LUNCH	LUNCH	LUNCH	LUNCH
1305	LUNCH Statement Taking Practex	LUNCH Suspect Interview Practex	Investigation Planning	LUNCH Patrol Practex	LUNCH Monitoring Practex
1305			Investigation Planning		
1305 1355 1400			Investigation Planning		
1305 1355	Statement Taking Practex	Suspect Interview Practex	Investigation Planning Practex	Patrol Practex	Monitoring Practex
1305 1355 1400 1450			Investigation Planning		
1305 1355 1400	Statement Taking Practex	Suspect Interview Practex	Investigation Planning Practex	Patrol Practex	Monitoring Practex
1305 1355 1400 1450	Statement Taking Practex	Suspect Interview Practex	Investigation Planning Practex AFTERNOON TEA	Patrol Practex	Monitoring Practex
1305 1355 1400 1450 1505	Statement Taking Practex	Suspect Interview Practex	Investigation Planning Practex AFTERNOON TEA	Patrol Practex	Monitoring Practex

TIME	MONDAY	TUESDAY	WEDNESDAY	THURSDAY	FRIDAY
0830 0920	Applied Investigation Workshop	Applied Investigation Practex	Giving Evidence	Court Practex	Resits & revision
0920	•				
0925					Course Review
1010					
	MORNING TEA	MORNING TEA	MORNING TEA	MORNING TEA	MORNING TEA
1025			Court Practex		Course Review
1110					
1115					Course Closure
1205					
	LUNCH	LUNCH	LUNCH	LUNCH	LUNCH
1305	LUNCH Applied Investigation	LUNCH Applied Investigation	LUNCH Court Practex	LUNCH Final Assessments	LUNCH
1305 1355					LUNCH
	Applied Investigation	Applied Investigation			LUNCH
1355	Applied Investigation	Applied Investigation			LUNCH
1355 1400	Applied Investigation	Applied Investigation			AFTERNOON TEA
1355 1400	Applied Investigation Workshop	Applied Investigation Practex	Court Practex	Final Assessments	
1355 1400 1450	Applied Investigation Workshop	Applied Investigation Practex	Court Practex	Final Assessments	
1355 1400 1450 1505	Applied Investigation Workshop AFTERNOON TEA	Applied Investigation Practex AFTERNOON TEA	Court Practex	Final Assessments	

WEEK THREE

APPENDIX 'C'

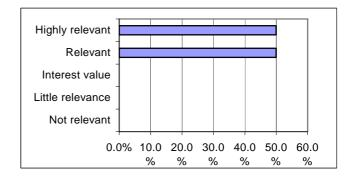
ANALYSIS OF PARTICIPANT EVALUATIONS

SESSION EVALUATIONS

- 6. Not relevant
- 7. Little relevance
- 8. Interest value
 9. Relevant
- 10. Highly relevant

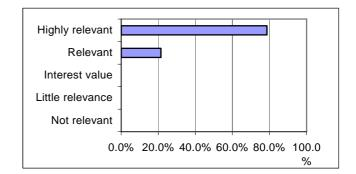
1. Course Opening & Overview

Lable	Percent	Count
Not relevant	0.0%	0
Little relevance	0.0%	0
Interest value	0.0%	0
Relevant	50.0%	7
Highly relevant	50.0%	7
TOTAL	100.0%	14



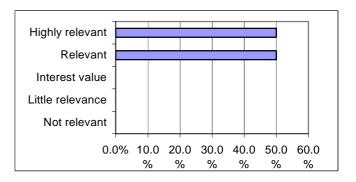
2 Introductions

Lable	Percent	Count
Not relevant	0.0%	0
Little relevance	0.0%	0
Interest value	0.0%	0
Relevant	21.4%	3
Highly relevant	78.6%	11
TOTAL	100.0%	14



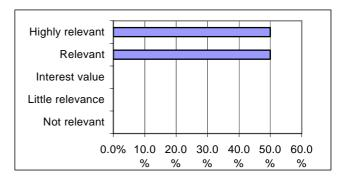
3. Aims, Objectives, Outcomes & Assessments

Lable	Percent	Count
Not relevant	0.0%	0
Little relevance	0.0%	0
Interest value	0.0%	0
Relevant	50.0%	7
Highly relevant	50.0%	7
TOTAL	100.0%	14



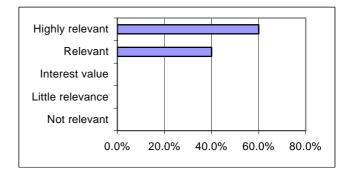
4. Courses, Qualifications & Career Pathways

Lable	Percent	Count
Not relevant	0.0%	0
Little relevance	0.0%	0
Interest value	0.0%	0
Relevant	50.0%	7
Highly relevant	50.0%	7
TOTAL	100.0%	14



5. Team Building, Communication Skills & Problem Solving

Lable	Percent	Count
Not relevant	0.0%	0
Little relevance	0.0%	0
Interest value	0.0%	0
Relevant	40.0%	6
Highly relevant	60.0%	9
TOTAL	100.0%	15

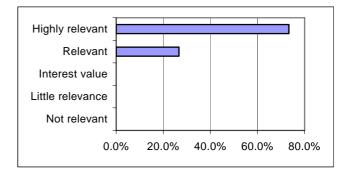


6. International Laws & Treaties

Lable	Percent	Count										
Not relevant	0.0%	0	Highly relevant]
Little relevance	0.0%	0	Relevant	1								
Interest value	0.0%	0	-									
Relevant	33.3%	5	Interest value									
Highly relevant	66.7%	10	Little relevance									
TOTAL	100.0%	15	Not relevant									
	1001070		0.0	0%	20.0	0%	40.	0%	60.	0%	80	.0%

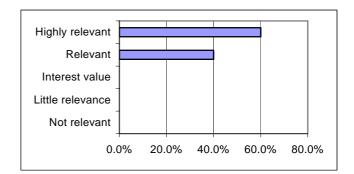
7. Regional & Sub-Regional Agreements

Lable	Percent	Count
Not relevant	0.0%	0
Little relevance	0.0%	0
Interest value	0.0%	0
Relevant	26.7%	4
Highly relevant	73.3%	11
TOTAL	100.0%	15



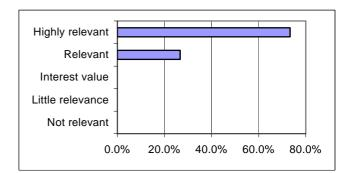
8. Criminal Justice System

Lable	Percent	Count
Not relevant	0.0%	0
Little relevance	0.0%	0
Interest value	0.0%	0
Relevant	40.0%	6
Highly relevant	60.0%	9
TOTAL	100.0%	15



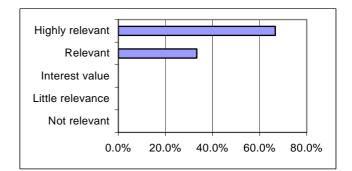
9. Elements of a Crime

Lable	Percent	Count
Not relevant	0.0%	0
Little relevance	0.0%	0
Interest value	0.0%	0
Relevant	26.7%	4
Highly relevant	73.3%	11
TOTAL	100.0%	15



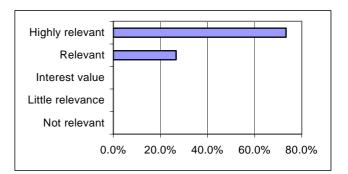
10. Complicity (Parties to a Crime)

Lable	Percent	Count
Not relevant	0.0%	0
Little relevance	0.0%	0
Interest value	0.0%	0
Relevant	33.3%	5
Highly relevant	66.7%	10
TOTAL	100.0%	15



11. Laws of Evidence

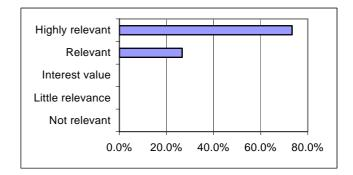
Lable	Percent	Count
Not relevant	0.0%	0
Little relevance	0.0%	0
Interest value	0.0%	0
Relevant	26.7%	4
Highly relevant	73.3%	11
TOTAL	100.0%	15



Lable	Percent	Count
Not relevant	0.0%	0
Little relevance	0.0%	0
Interest value	0.0%	0
Relevant	26.7%	4
Highly relevant	73.3%	11
TOTAL	100.0%	15

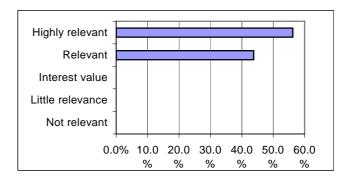
Suspect Identification

12.



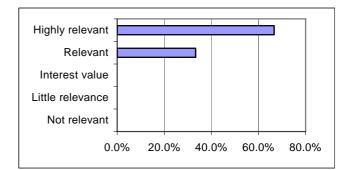
13. Fisheries Powers & Authorities Presentations

Lable	Percent	Count
Not relevant	0.0%	0
Little relevance	0.0%	0
Interest value	0.0%	0
Relevant	43.8%	7
Highly relevant	56.3%	9
TOTAL	100.0%	16



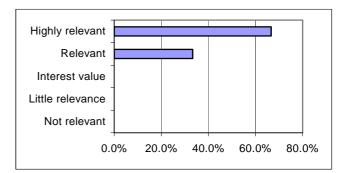
14. Arrest & Detention

Lable	Percent	Count
Not relevant	0.0%	0
Little relevance	0.0%	0
Interest value	0.0%	0
Relevant	33.3%	5
Highly relevant	66.7%	10
TOTAL	100.0%	15



15. Suspects Rights

Lable	Percent	Count
Not relevant	0.0%	0
Little relevance	0.0%	0
Interest value	0.0%	0
Relevant	33.3%	5
Highly relevant	66.7%	10
TOTAL	100.0%	15



Lable	Percent	Count
Not relevant	0.0%	0
Little relevance	0.0%	0
Interest value	0.0%	0
Relevant	26.7%	4
Highly relevant	73.3%	11
TOTAL	100.0%	15

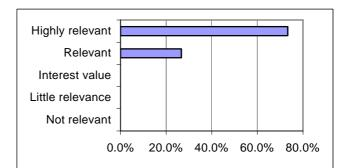
16.

Original Notes & Note Taking

Highly relevant Relevant Interest value Little relevance Not relevant 0.0% 20.0% 40.0% 60.0% 80.0%

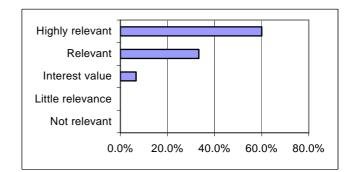
17. Note Taking Practex

Lable	Percent	Count
Not relevant	0.0%	0
Little relevance	0.0%	0
Interest value	0.0%	0
Relevant	26.7%	4
Highly relevant	73.3%	11
TOTAL	100.0%	15



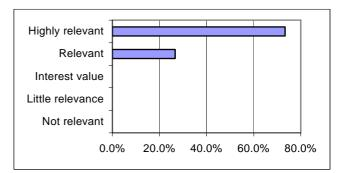
18. Crime Scene Management

Lable	Percent	Count
Not relevant	0.0%	0
Little relevance	0.0%	0
Interest value	6.7%	1
Relevant	33.3%	5
Highly relevant	60.0%	9
TOTAL	100.0%	15



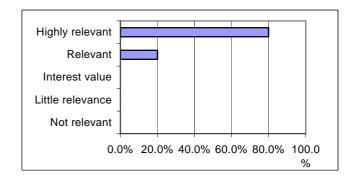
19. Exhibit Management

Lable	Percent	Count
Not relevant	0.0%	0
Little relevance	0.0%	0
Interest value	0.0%	0
Relevant	26.7%	4
Highly relevant	73.3%	11
TOTAL	100.0%	15



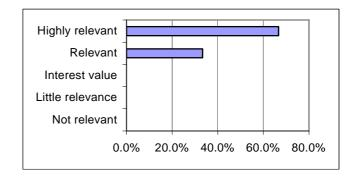
20. Searching Vessels

Lable	Percent	Count
Not relevant	0.0%	0
Little relevance	0.0%	0
Interest value	0.0%	0
Relevant	20.0%	3
Highly relevant	80.0%	12
TOTAL	100.0%	15



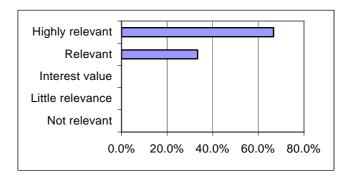
21. Crime Scene & Exhibit Practex

Lable	Percent	Count
Not relevant	0.0%	0
Little relevance	0.0%	0
Interest value	0.0%	0
Relevant	33.3%	5
Highly relevant	66.7%	10
TOTAL	100.0%	15



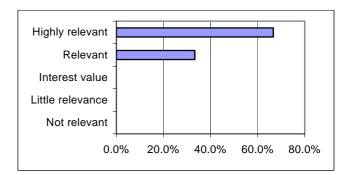
22. Investigative Interviewing – Statements

Lable	Percent	Count
Not relevant	0.0%	0
Little relevance	0.0%	0
Interest value	0.0%	0
Relevant	33.3%	5
Highly relevant	66.7%	10
TOTAL	100.0%	15



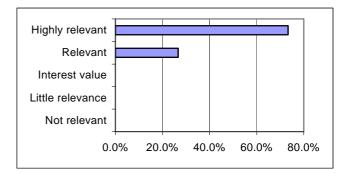
23. Statement Practex

Lable	Percent	Count
Not relevant	0.0%	0
Little relevance	0.0%	0
Interest value	0.0%	0
Relevant	33.3%	5
Highly relevant	66.7%	10
TOTAL	100.0%	15



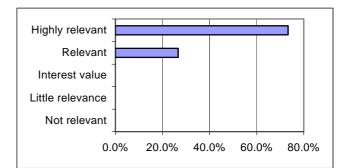
24. Investigative Interviewing – Suspect Interviews

Lable	Percent	Count
Not relevant	0.0%	0
Little relevance	0.0%	0
Interest value	0.0%	0
Relevant	26.7%	4
Highly relevant	73.3%	11
TOTAL	100.0%	15



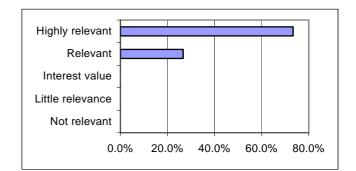
25. Suspect Interview Practex

Lable	Percent	Count
Not relevant	0.0%	0
Little relevance	0.0%	0
Interest value	0.0%	0
Relevant	26.7%	4
Highly relevant	73.3%	11
TOTAL	100.0%	15



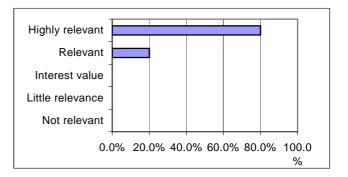
26. Structured Investigations

Lable	Percent	Count
Not relevant	0.0%	0
Little relevance	0.0%	0
Interest value	0.0%	0
Relevant	26.7%	4
Highly relevant	73.3%	11
TOTAL	100.0%	15



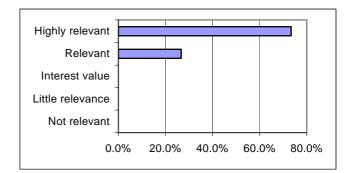
27. Investigation Plans

Lable	Percent	Count
Not relevant	0.0%	0
Little relevance	0.0%	0
Interest value	0.0%	0
Relevant	20.0%	3
Highly relevant	80.0%	12
TOTAL	100.0%	15



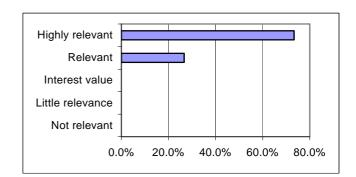
28. Tactical Operation Orders

Lable	Percent	Count
Not relevant	0.0%	0
Little relevance	0.0%	0
Interest value	0.0%	0
Relevant	26.7%	4
Highly relevant	73.3%	11
TOTAL	100.0%	15
TOTAL	100.0%	15



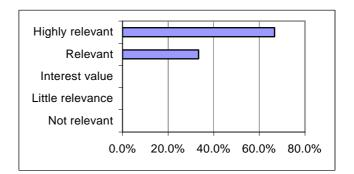
29. Briefings & Debriefings

Lable	Percent	Count
Not relevant	0.0%	0
Little relevance	0.0%	0
Interest value	0.0%	0
Relevant	26.7%	4
Highly relevant	73.3%	11
TOTAL	100.0%	15



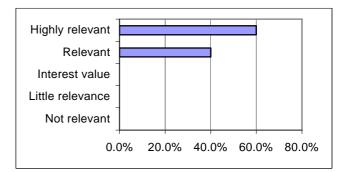
30. Investigation Planning Practex

Lable	Percent	Count
Not relevant	0.0%	0
Little relevance	0.0%	0
Interest value	0.0%	0
Relevant	33.3%	5
Highly relevant	66.7%	10
TOTAL	100.0%	15



31. Patrol Operations

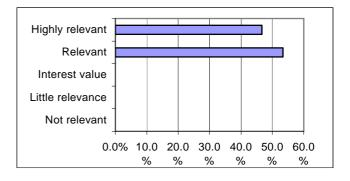
Lable	Percent	Count
Not relevant	0.0%	0
Little relevance	0.0%	0
Interest value	0.0%	0
Relevant	40.0%	6
Highly relevant	60.0%	9
TOTAL	100.0%	15



Lable	Percent	Count
Not relevant	0.0%	0
Little relevance	0.0%	0
Interest value	0.0%	0
Relevant	53.3%	8
Highly relevant	46.7%	7
TOTAL	100.0%	15

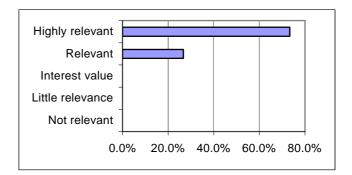
32.

Patrol Operations Practex



33. Monitoring Fish Catches

Lable	Percent	Count
Not relevant	0.0%	0
Little relevance	0.0%	0
Interest value	0.0%	0
Relevant	26.7%	4
Highly relevant	73.3%	11
TOTAL	100.0%	15

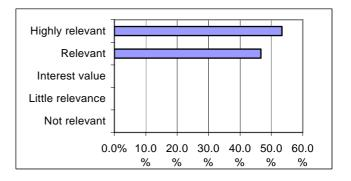


34. Monitoring Fish Catch Practex

Lable	Percent	Count	Γ							
Not relevant	0.0%	0		Highly relevant					I	
Little relevance	0.0%	0		Relevant	-					
Interest value	6.7%	1		Relevant	_					
Relevant	26.7%	4		Interest value						
Highly relevant	66.7%	10		Little relevance	1					
τοται	100.09/	45		Not relevant	1					
TOTAL	100.0%	15		0	+ 0.0%	20.09	<u>/</u> 4	0.0%	60.0%	80.0%
				0.	,0	20.0	т U	0.070	00.07	00.070

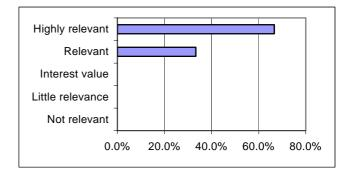
35. Applied Investigation Workshop

Lable	Percent	Count
Not relevant	0.0%	0
Little relevance	0.0%	0
Interest value	0.0%	0
Relevant	46.7%	7
Highly relevant	53.3%	8
TOTAL	100.0%	15



Lable	Percent	Count
Not relevant	0.0%	0
Little relevance	0.0%	0
Interest value	0.0%	0
Relevant	33.3%	5
Highly relevant	66.7%	10
TOTAL	100.0%	15

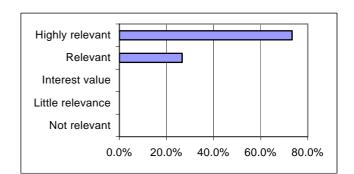
Investigation Practex Assessment



37. Giving Evidence

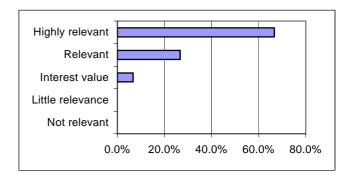
36.

Lable	Percent	Count
Not relevant	0.0%	0
Little relevance	0.0%	0
Interest value	0.0%	0
Relevant	26.7%	4
Highly relevant	73.3%	11
TOTAL	100.0%	15



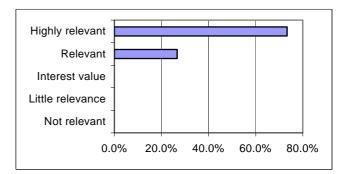
38. Court Practex

Lable	Percent	Count
Not relevant	0.0%	0
Little relevance	0.0%	0
Interest value	6.7%	1
Relevant	26.7%	4
Highly relevant	66.7%	10
TOTAL	100.0%	15



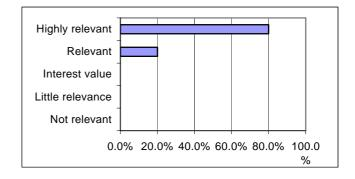
39. Course Review

Lable	Percent	Count	
Not relevant	0.0%	0	-
Little relevance	0.0%	0	
Interest value	0.0%	0	
Relevant	26.7%	4	
Highly relevant	73.3%	11	
TOTAL	100.0%	15	-



40. Closure & Presentations

Lable	Percent	Count	
Not relevant	0.0%		0
Little relevance	0.0%		0
Interest value	0.0%		0
Relevant	20.0%		3
Highly relevant	80.0%	1	2
TOTAL	100.0%	1	5

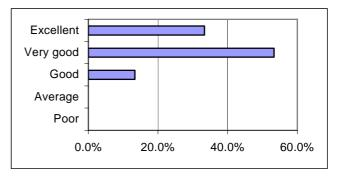


PRESENTER EVALUATIONS

- 1. Poor
- 2. Average
- 3. Good
- 4. Very good
- 5. Excellent

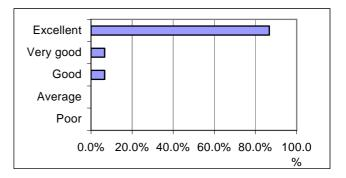
1. Course Opening & Overview

Lable	Percent	Count
Poor	0.0%	0
Average	0.0%	0
Good	13.3%	2
Very good	53.3%	8
Excellent	33.3%	5
TOTAL	100.0%	15



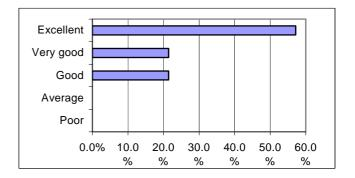
2. Introductions

Lable	Percent	Count
Poor	0.0%	0
Average	0.0%	0
Good	6.7%	1
Very good	6.7%	1
Excellent	86.7%	13
TOTAL	100.0%	15

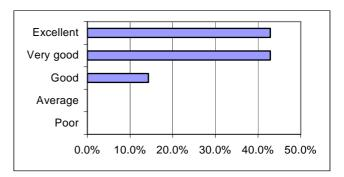


3. Aims, Objectives, Outcomes & Assessments

Lable	Percent	Count
Poor	0.0%	6 0
Average	0.0%	6 0
Good	21.4%	ώ 3
Very good	21.4%	ώ 3
Excellent	57.1%	6 8
TOTAL	100.0%	<u>6 14</u>

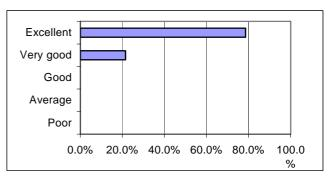


Percent	Count
0.0%	0
0.0%	0
14.3%	2
42.9%	6
42.9%	6
100.0%	14
	0.0% 0.0% 14.3% 42.9% 42.9%



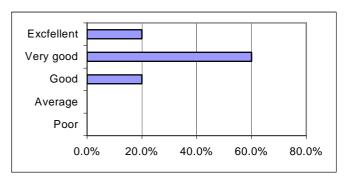
5. Team Building, Communication Skills & Problem Solving

Lable	Percent	Count
Poor	0.0%	<u>б О</u>
Average	0.0%	6 0
Good	0.0%	<i>ы</i> О
Very good	21.4%	3
Excellent	78.6%	ы́ 11
TOTAL	100.0%	<u>6 14</u>



6 International Laws & Treaties

Lable	Percent	Count
Poor	0.0%	0
Average	0.0%	0
Good	20.0%	3
Very good	60.0%	9
Excfellent	20.0%	3
TOTAL	100.0%	15



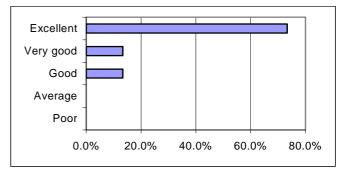
7. Regional & Sub-Regional Agreements

Lable	Percent Cou	int						
Poor	0.0%	0	Excellent					
Average	0.0%	0	Very good					
Good	28.6%	4						-
Very good	35.7%	5	Good					
Excellent	35.7%	5	Average					
TOTAL	100.0%	14	Poor					
			0.0	%	10.0%	20.0%	30.0%	40.0%

4. Courses, Qualifications & Career Pathways

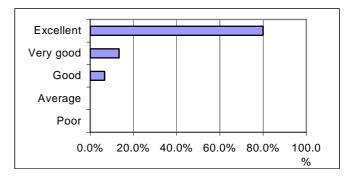
8. Criminal Justice System

Lable	Percent	Count
Poor	0.0%	0
Average	0.0%	0
Good	13.3%	2
Very good	13.3%	2
Excellent	73.3%	11
TOTAL	100.0%	15



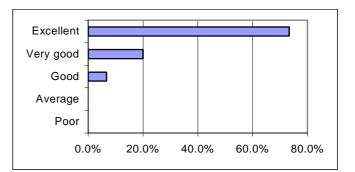
9. Elements of a Crime

Lable	Percent	Count
Poor	0.0%	0
Average	0.0%	0
Good	6.7%	1
Very good	13.3%	2
Excellent	80.0%	12
TOTAL	100.0%	15



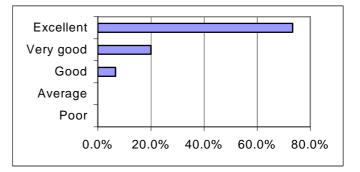
10. Complicity (Parties to a Crime)

Lable	Percent	Count
Poor	0.0%	0
Average	0.0%	0
Good	6.7%	1
Very good	20.0%	3
Excellent	73.3%	11
TOTAL	100.0%	15



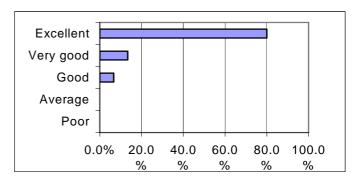
11. Laws of Evidence

Lable	Percent	Count	
Poor	0.0%		0
Average	0.0%		0
Good	6.7%		1
Very good	20.0%		3
Excellent	73.3%		11
TOTAL	100.0%		15



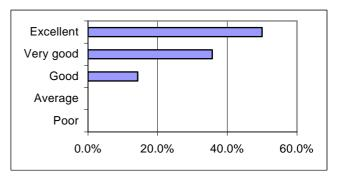
12. Suspect Identification

Lable	Percent	Count
Poor	0.0%	0
Average	0.0%	0
Good	6.7%	1
Very good	13.3%	2
Excellent	80.0%	12
TOTAL	100.0%	15



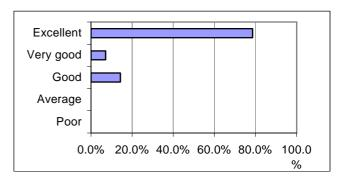
13. Fisheries Powers & Authorities

Lable	Percent	Count
Poor	0.0%	6 0
Average	0.0%	6 0
Good	14.3%	5 2
Very good	35.7%	5
Excellent	50.0%	5 7
TOTAL	100.0%	<u> </u>



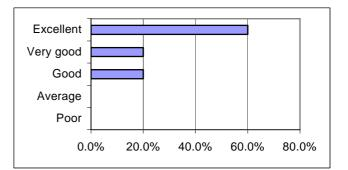
14. Arrest & Detention

Lable	Percent	Count
Poor	0.0%	6 0
Average	0.0%	6 0
Good	14.3%	b 2
Very good	7.1%	5 1
Excellent	78.6%	5 11
TOTAL	100.0%	5 14



15. Suspects Rights

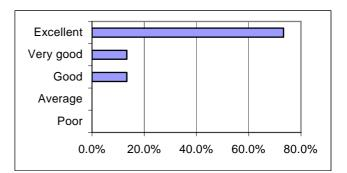
Lable	Percent	Count
Poor	0.0%	0
Average	0.0%	0
Good	20.0%	3
Very good	20.0%	3
Excellent	60.0%	9
TOTAL	100.0%	15



Lable	Percent	Count
Poor	0.0%	· 0
Average	0.0%	. 0
Good	13.3%	. 2
Very good	13.3%	. 2
Excellent	73.3%	b 11
TOTAL	100.0%	5 15

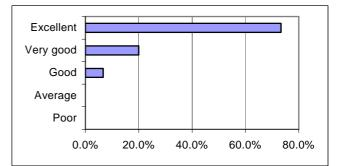
16.

Original Notes & Note Taking



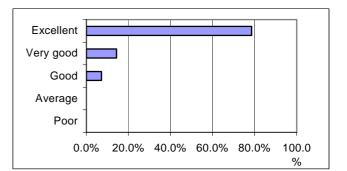
17. Note Taking Practex

Lable	Percent	Count
Poor	0.0%	6 0
Average	0.0%	6 0
Good	6.7%	5 1
Very good	20.0%	5 3
Excellent	73.3%	5 11
TOTAL	100.0%	5 15



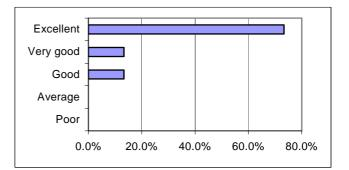
18. Crime Scene Management

Lable	Percent	Count
Poor	0.0%	· 0
Average	0.0%	. 0
Good	7.1%	· 1
Very good	14.3%	. 2
Excellent	78.6%	o 11
TOTAL	100.0%	<u> </u>



19. Exhibit Management

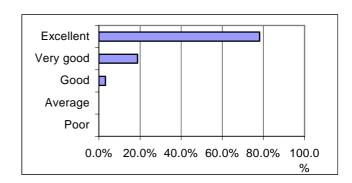
Lable	Percent	Count
Poor	0.0%	b 0
Average	0.0%	6 0
Good	13.3%	b 2
Very good	13.3%	b 2
Excellent	73.3%	5 11
TOTAL	100.0%	<u> </u>



Lable	Percent	Count
Poor	0.0%	0
Average	0.0%	0
Good	3.1%	1
Very good	18.8%	6
Excellent	78.1%	25
TOTAL	100.0%	32

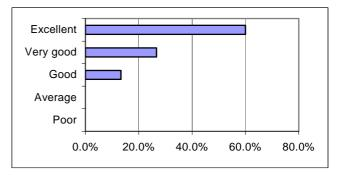
Searching Vessels

20.



21. Crime Scene & Exhibit Practex

Lable	Percent	Count
Poor	0.0%	0
Average	0.0%	0
Good	13.3%	2
Very good	26.7%	4
Excellent	60.0%	9
TOTAL	100.0%	15

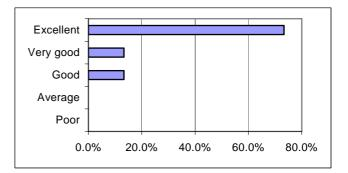


22. Investigative Interviewing - Statements

Lable	Percent Cou	Int	
Poor	0.0%	0	Excellent
Average	0.0%	0	Very good
Good	13.3%	2	
Very good	6.7%	1	Good
Excellent	80.0%	12	Average
TOTAL	100.0%	15	Poor
			0.0% 20.0% 40.0% 60.0% 80.0% 100.0 %

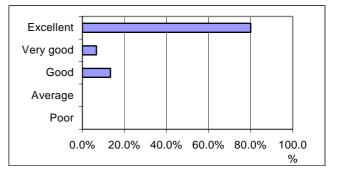
23. Statement Practex

Lable	Percent	Count
Poor	0.0%	6 0
Average	0.0%	6 0
Good	13.3%	5 2
Very good	13.3%	5 2
Excellent	73.3%	5 11
TOTAL	100.0%	5 15



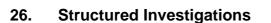
Lable	Percent	Count
Poor	0.0%	0
Average	0.0%	0
Good	13.3%	2
Very good	6.7%	, 1
Excellent	80.0%	o 12
TOTAL	100.0%	<u> </u>

24. Investigative Interviewing – Suspect Interviews

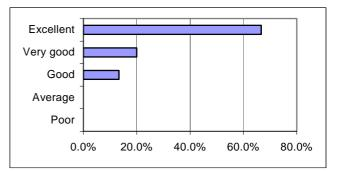


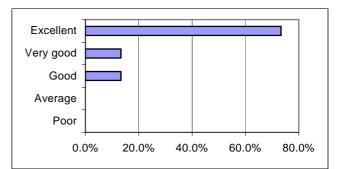
25. Suspect Interview - Practex

Lable	Percent	Count
Poor	0.0%	0
Average	0.0%	0
Good	13.3%	2
Very good	20.0%	3
Excellent	66.7%	o 10
TOTAL	100.0%	<u> </u>



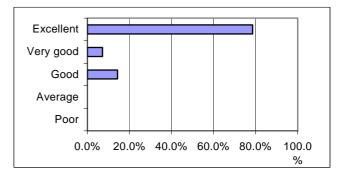
Lable	Percent	Count
Poor	0.0%	0
Average	0.0%	0
Good	13.3%	2
Very good	13.3%	2
Excellent	73.3%	11
TOTAL	100.0%	15





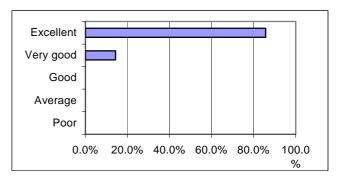
27. Investigation Plans

Lable	Percent	Count
Poor	0.0%	<i>ы</i> О
Average	0.0%	6 0
Good	14.3%	b 2
Very good	7.1%	́ь 1
Excellent	78.6%	й 11
TOTAL	100.0%	<u>6 14</u>



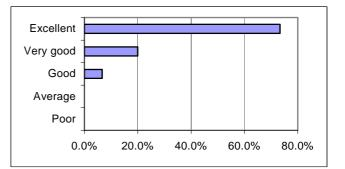
Lable	Percent	Count
Poor	0.0%	· 0
Average	0.0%	. 0
Good	0.0%	. 0
Very good	14.3%	. 2
Excellent	85.7%	b 12
TOTAL	100.0%	<u> </u>

28. Tactical Operation Orders



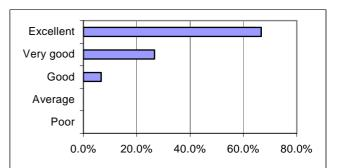
29. Briefings & Debriefings

Lable	Percent	Count
Poor	0.0%	0
Average	0.0%	0
Good	6.7%	, 1
Very good	20.0%	3
Excellent	73.3%	, 11
TOTAL	100.0%	. 15



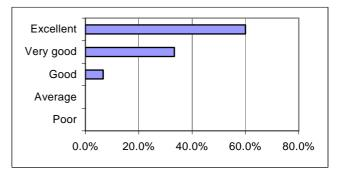
30. Investigation Planning Practex

Lable	Percent	Count
Poor	0.0%	0
Average	0.0%	0
Good	6.7%	1
Very good	26.7%	4
Excellent	66.7%	10
TOTAL	100.0%	15

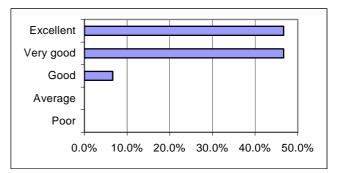


31. Patrol Operations

Lable	Percent	Count
Poor	0.0%	6 0
Average	0.0%	6 0
Good	6.7%	5 1
Very good	33.3%	5
Excellent	60.0%	9
TOTAL	100.0%	<u> </u>



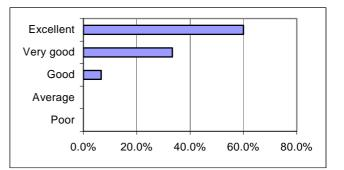
Lable	Percent	Count
Poor	0.0%	6 0
Average	0.0%	6 0
Good	6.7%	5 1
Very good	46.7%	5 7
Excellent	46.7%	5 7
TOTAL	100.0%	5 15



32. Patrol Operations Practex

33. Monitoring Fish Catches

Lable	Percent	Count
Poor	0.0%	. 0
Average	0.0%	6 0
Good	6.7%	5 1
Very good	33.3%	5
Excellent	60.0%	9
TOTAL	100.0%	<u> </u>

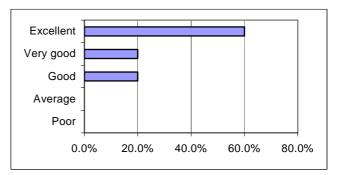


34. Monitoring Fish Catch Practex

Lable	Percent Co	ount	
Poor	0.0%	0	Excellent
Average	0.0%	0	Very good
Good	13.3%	2	
Very good	26.7%	4	Good
Excellent	60.0%	9	Average
TOTAL	100.0%	15	Poor
			0.0% 20.0% 40.0% 60.0% 80.0%

35. Applied Investigation Workshop

Lable	Percent	Count
Poor	0.0%	0
Average	0.0%	0
Good	20.0%	3
Very good	20.0%	3
Excellent	60.0%	9
TOTAL	100.0%	15



Lable	Percent	Count	
Poor	0.0%	ы О)
Average	0.0%	5 O)
Good	13.3%	5 2	2
Very good	20.0%	5 3	
Excellent	66.7%	5 10)
TOTAL	100.0%	5 15	

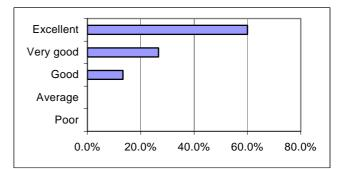
Investigation Assessment Practex

Excellent Very good Good Average Poor 0.0% 20.0% 40.0% 60.0% 80.0%

37. Giving Evidence

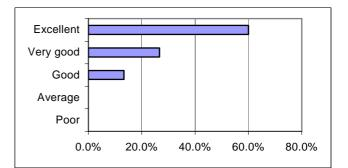
36.

Lable	Percent	Count
Poor	0.0%	。 0
Average	0.0%	. 0
Good	13.3%	. 2
Very good	26.7%	. 4
Excellent	60.0%	9
TOTAL	100.0%	<u> </u>



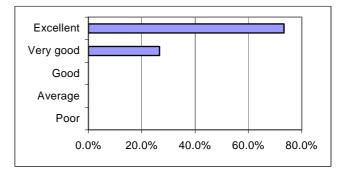
38. Court Practex

Lable	Percent	Count
Poor	0.0%	<u>б О</u>
Average	0.0%	6 0
Good	13.3%	6 2
Very good	26.7%	<i>б</i> 4
Excellent	60.0%	9
TOTAL	100.0%	<u>6 15</u>



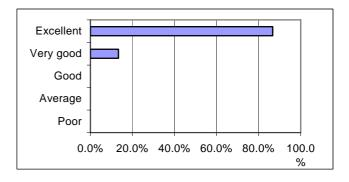
39. Course Review

Lable	Percent	Count
Poor	0.0%	6 0
Average	0.0%	6 0
Good	0.0%	6 0
Very good	26.7%	4
Excellent	73.3%	5 11
TOTAL	100.0%	5 15



Lable	Percent	Count
Poor	0.0%	0
Average	0.0%	0
Good	0.0%	0
Very good	13.3%	2
Excellent	86.7%	13
TOTAL	100.0%	15

Course Closure



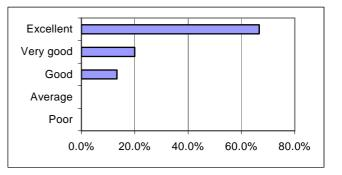
40.

OVERALL COURSE EVALUATION

- 1. Poor
- 2. Average
- Good
 Very good
- Very good
 Excellent

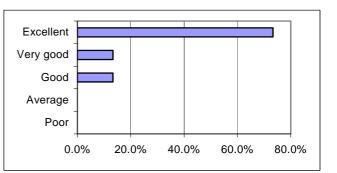
1. How well did your Course match your needs?

Lable	Percent	Count
Poor	0.0%	0
Average	0.0%	0
Good	13.3%	2
Very good	20.0%	3
Excellent	66.7%	10
TOTAL	100.0%	15



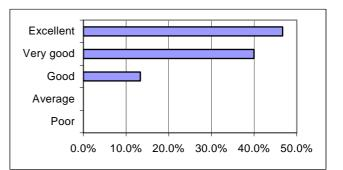
2. How would you describe the relevance of the Course to your job?

Lable	Percent	Count
Poor	0.0%	6 0
Average	0.0%	6 0
Good	13.3%	5 2
Very good	13.3%	5 2
Excellent	73.3%	5 11
TOTAL	100.0%	5 15



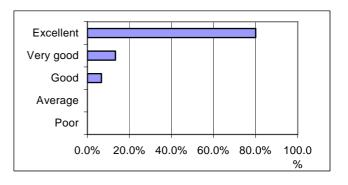
3. How would you describe the appropriateness of the Course content?

Lable	Percent	Count
Poor	0.0%	. 0
Average	0.0%	. 0
Good	13.3%	. 2
Very good	40.0%	. 6
Excellent	46.7%	o 7
TOTAL	100.0%	5 15



4. How would you rate the subject knowledge of your Course presenter's?

Lable	Percent	Count
Poor	0.0%	0
Average	0.0%	0
Good	6.7%	1
Very good	13.3%	2
Excellent	80.0%	12
TOTAL	100.0%	15
TUTAL	100.0%	15



5. How would you rate the quality of the Course materials?

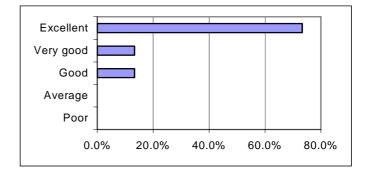
Lable	Percent	Count		
Poor	0.0%	0	Excellent	
Average	0.0%	0	Very good	
Good	13.3%	2		
Very good	13.3%	2	Good	
Excellent	73.3%	11	Average	
TOTAL	100.0%	15	Poor	
			-).0%

6. How would you rate the teaching/training methods used?

Lable	Percent	Count		
Poor	0.0%		0	Excellent
Average	0.0%		0	Very good
Good	6.7%		1	
Very good	40.0%		6	Good
Excellent	53.3%		8	Average
TOTAL	100.0%	L	15	Poor
				0.0% 10.0 20.0 30.0 40.0 50.0 60.0
				% % % % %

7. How would you rate the Course overall?

Lable	Percent	Count
Poor	0.0%	0
Average	0.0%	0
Good	13.3%	2
Very good	13.3%	2
Excellent	73.3%	11
TOTAL	100.0%	15



GENERAL COMMENTS

Q.1 What did you like most about the course?

- Content was excellent.
- Phil and Peter did extremely well.
- Coordination of Legal materials and practex very good.
- Liked every bit of the course practical and theory, was an added bonus to what I have learnt and doing in the job.
- Preparing the investigation and tactical plan for the operation, which are usually prepared by MSA back home.
- Liked the fact that the subjects taught are very related to the duties that they have been performing.
- The visual aids were excellent, video presentations of real life scenarios of crimes committed helped understand the concepts taught in the course.
- Theory was very educational.
- Instructors were nice, funny and very experienced in their roles.
- Elements of crime.
- Law of evidence.
- The wide range of representation from different fisheries personnel from the pacific region, sharing /exchanging different methods, approaches and experiences.
- Tactical and investigation plan.

Q.2 What changes would you suggest to make the course better?

- Perhaps enquire more about how the Pacific Island Fisheries execute Fisheries investigations and then try as much as possible to make a scenario suitable/applicable to them.
- Would prefer more practical sessions, as it would give the courage and confidence to lead and build weak areas, particularly public speaking.
- Perhaps another practical for boarding vessels.
- Would like more time spent of the investigation and tactical plan.
- No changes necessary, very thankful for the opportunity.
- Possibly conduct the course for an extra week, to fully understand what's being taught.
- Shorten the course duration and concentrate more on the practical side to make it more realistic.
- More statement writing and court practice.
- Change of venue.
- Had some trouble understanding what was expected, perhaps would have been good if instructions were in a written format.
- Keep the participants busy at all times to ensure full concentration from all.
- Never conduct the course in PNG again, recommend the course is conducted in South Australia at the Australian Fisheries College where all the facilities are available.

Q.3 Briefly describe your plans for using what you have learned in your work.

- I will use this material to teach my own compliance staff at home.
- Add and refine to areas that would suit the profession/ job area.
- Prepare investigation and tactical plan for operation in the same module, but in a simpler format.
- Pass on the knowledge to colleagues.
- Will use the Exhibit management chain of evidence.
- When investigations are carried out in Fiji, things are not well planned along with exhibits are not organised properly. Will implement the idea of making plans and tactical orders to assist investigations thoroughly.
- Introduce the management system to my administration and enforcement officers.
- Gathering of information in terms of interviewing and collecting evidence will assist during boarding's; to be able to obtain enough information to gain a conviction or fine.
- Will propose to their director for changes in the policies to cater for areas discussed in the course to be apart of our departments policies / work plans.
- Propose for changes / amendments in the Fisheries roles to include "powers" of Fisheries Officers in areas where the rules do not cater for.
- The investigation and tactical plans are useful.
- Q.4 Would you like to make any other comments about the training course?
 - Course was excellent, could suggest similar or advanced courses of the same to be facilitated again for more participants.
 - Consider the venue for future courses.
 - Accommodation was not comfortable and it was unsecured.
 - A public phone is required.
 - Safe keeping at office not recommended.
 - Staff very helpful and food was very good.
 - Would like more courses run in the future as an opportunity for others.
 - Has learnt to look at things from a more broad picture instead of concentrating on a small area.
 - Would like to make up the components that were missed, with catch up sessions.
 - Learnt a lot of new techniques.
 - Would like a follow up or advanced course especially to a pacific perspective.
 - Looking forward to a greater challenge in the future, maybe a higher certificate from certificate 3.
 - Peter Dietman and Phil Stanley are very hardworking and organised, would like to thank them.
 - Select people that are doing the job on the field to attend this type of course, and not someone who sits in the office and has never had any fisheries enforcement experience.